

2024/04/25 08:14 1/5 Release 2.17.8

Release 2.17.8

If you have custom forms defined in IQX, not all new features may be available to you. Your agency custom forms are shown on Help – About.

- User
- System Administrator
- Enhancements
- Fixes

User

Ability to request E-Signatures to docs for Clients and Candidates

E-signatures can now be requested for clients and candidates using Rpost software.

This functionality requires system administrator set up and Rpost sign up.

Please contact IQX for further information.

GDPR preparation

New type of WPK field that allows some of the data to be obscured

In preparation for the implementation of the GDPR regulations we have been working toward limiting casual access to personal data.

Complete bank account numbers can be obscured. Users will be able to see the last four digits of the account number for confirmation purposes.

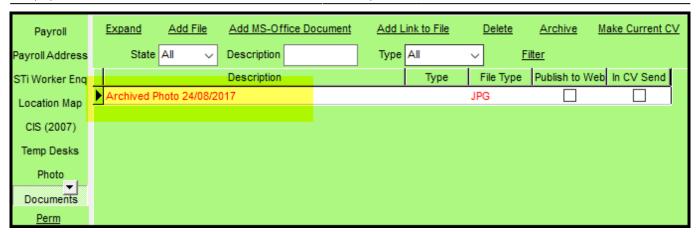
Archive photo ability

There is now the ability to save a photo before replacing. When Archived Photo is used the photo will be added to documents as an archived Jpg.





2024/04/25 08:14 2/5 Release 2.17.8



Candidates with WebAccess able to see ALL timesheets to Complete online

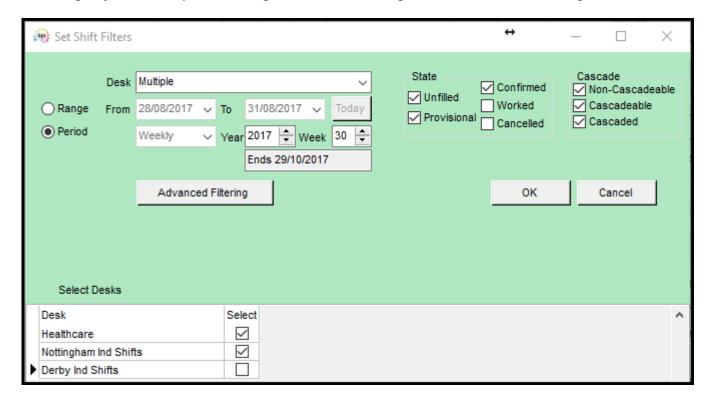
Candidates working in more than one location with clients who are not set up for e-timesheets can still complete all their timesheets online through iqxWeb.

Temp Desk - Shifts Filter - Method of displaying multiple TempDesks

In Temp Desk - Shifts the filter can select more than one desk.

Select Multiple from the Desk drop down menu and chose the required temp desks from those available.

Selecting any element opens a dialog box to allow setting all filters before refreshing selection.



Changes to the Vacancy - Shortlist and Desktop - Progress views

In Vacancy – Shortlist the Person State and Rejection Reasons are set to show permanently by default.

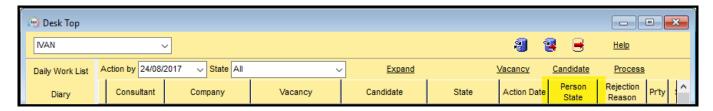


2024/04/25 08:14 3/5 Release 2.17.8

In addition, the switchable State Pre Vac Filled column has been renamed to Pre Filled State.



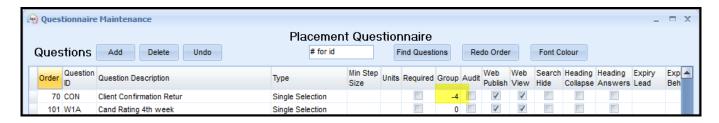
In Desktop - Progress due for Action the Person state column is set to show permanently.



Restricted editing question for placement headline

A new question grouping has been added to the General Placement questionnaire -4 which will be seen in the placement headline.

Only a user with Manager rights can answer or edit these questions in placement.



New role to limit changing of Contract Placement End date

A new role has been added to User - Roles - 'Can edit end date of Contract Placements',

With this role ticked the user can edit the end dates of Contract Placements. All users will still be able to edit the end dates of non-contract placements.

Please Note: This role is unticked as a default, to set this role for all users please use the Bulk Add Role in user maintenance.





2024/04/25 08:14 4/5 Release 2.17.8

Favourites button access

Deletion of another user's favourites and notes has been limited to Users with Manager rights.

Where a user does not have the rights to modify a record the delete button is greyed out.

Users can still add favourites to another user's record and this is now audited.

Where a user deletes their own favourites, this is also audited.

System Administrator

Alternative temp folder within iqx.exe

Access to an alternative windows folder has been added within iqx for situations where working with MS Word the standard windows temp folder is unsuitable or causing issues.

The alternative folder is accessed by inserting the following code into the ini file.

[Global] tempdir=c:\temp\iqx

Candidates with WebAccess able to see ALL timesheets to Complete online

To set up this functionality set Maintenance – General Settings – Temps 1120 - 'Create e-timesheets if candidate has a web login' to Y and ensure the candidate has a web login.

Note - the relevant Temp Desks need to be set up for E-timesheets via Temp Desk Setup - Temp Desk - Allow eTimesheet Complete = 1.

New type of WPK field that allows some of the data to be obscured

To obscure bank account numbers go to Maintenance – General Settings – Privacy – Star start of Bank Account Number and set the values to 'Y'.

Ability to request E-Signatures to docs for Clients and Candidates

Once signed up with Rpost set up each user via:

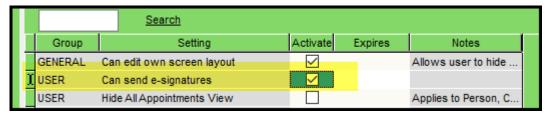
Maintenance - General Settings - Email/Telephony 340 - Allow E-signatures on Documents. - Y



Maintenance - User - Layout Settings - Can send e-signatures



2024/04/25 08:14 5/5 Release 2.17.8



Maintenance - Agency Setup - Document templates - identify documents for E-sign.

To have the completed documents signed and dated in the correct places rpost tag fields each document will require some or all of these Rpost tag fields

«Name1», «Title1», «Date1», «Signature1» for multiple signatories the 1 is replaced with 2 and so on. (see Step 1: Document Preparation - page 4 in

rpost.pdf

).

Note only users with the above role will see document templates tagged as e-sign. Therefore, separate templates will have to be created for user without this functionality.

Branches	Letter	<u>cv</u>	Fax Header	<u>Ne</u>	<u>w</u> !	<u>Expand</u>	<u>Delete</u>			
Divisions		Branch All	~	Division	All	~	Add Division	Delete Divis	<u>ion</u>	
Departments	Template Name				Branch	Division		E-Sign	Order	Size (KB)
Document Templates	Letter							\checkmark	1	11
Document Types	Logo						\checkmark	2	10	
	Client TOB for New Vacancy								20	12

From:

https://iqxusers.co.uk/iqxhelp/ - iqx

Permanent link:

https://iqxusers.co.uk/iqxhelp/doku.php?id=newreleases:release_2.17.8&rev=1516201692

Last update: 2018/01/17 15:08

